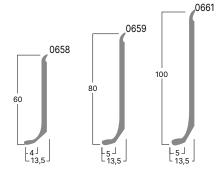


INSTALLATION OF VINAFLEX SKIRTING AND ACCESSORIES

INSTALLATION OF SKIRTING

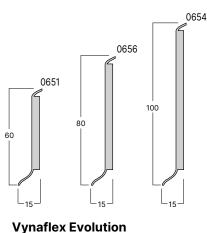
VYNAFLEX SEMI RIGID SKIRTING





Vynaflex Standard Code - 0658 - 0659 - 0661





Code - 0651 - 0656 - 0654

SURFACE PREPARATION

- The surface should be sound, clean and dry.
- Correct the evenness of the substrate if required by applying a primer + coating, so as to obtain a plane, smooth
- and non-porous surface.
- Remove paint from painted surfaces.
- Perform a bonding test prior to application.

MARKING

Prior to application, mark the finished level of the skirting on the surface so as to define the area requiring bonding. For this purpose, use a skirting marker or any other suitable tool.

BONDING

Follow the adhesive manufacturer's recommendations. Two methods are recommended for bonding GERFLOR flexible skirting:

Method A

 Use a high grab cartridge adhesive or a solvent-free contact adhesive

Method B

• Use a double-sided adhesive compatible with PVC skirting.

In both cases, customers must refer to adhesive manufacturer's recommendations and approval

STRAIGHT CUT

- To avoid splintering, we recommend:
- Tools: radial miter saw.
- Cutting temperature: 10 to 12° C minimum.
- Cutting disc with 50 teeth minimum.
- Cutting speed: 4000 rpm min.
- NOTE : The larger the number of teeth, the sharper the cut will be.

ANGLES APPLICATION

- VYNAFLEX semi-rigid skirting:
- Use a PVC skirting corner cutter: Using a skirting corner cutter avoids sharp-angled cuts in the inside and outside corners.

ROMUS - ref.: 93 780 JANSER - ref.: 222 428 500 WOLFF - ref.: 739 010 000



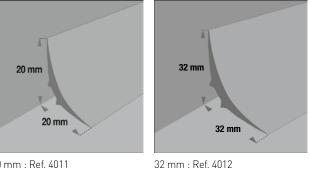




2. ACCESSORIES INSTALLATION

(Cove formers, full cove formers, capping strip, finishing profiles)

COVE FORMERS

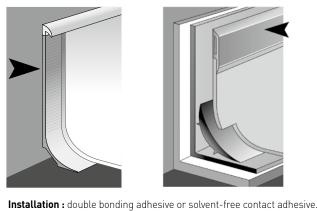


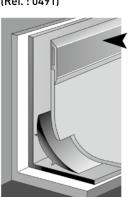


Installation : double bonding adhesive or solvent-free contact adhesive.

FLEXIBLE FULL **COVE FORMER** (Ref. : 0488)

CAPPING STRIP (Ref.: 0491)



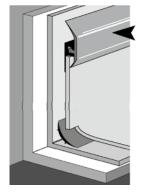


CAPPING STRIP CLIP SYSTEM (Ref. : 0486)


38 mm

38 mm : Ref. 4014

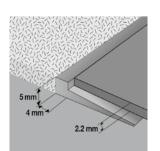
38 mm



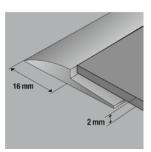
FULL COVE FORMER CLIP SYSTEM (Ref. : 0487)



FINISHING PROFILES



Ref. : P1509 (0496) Suitable for hot welding



Ref. : P769 (0493) Suitable for hot welding

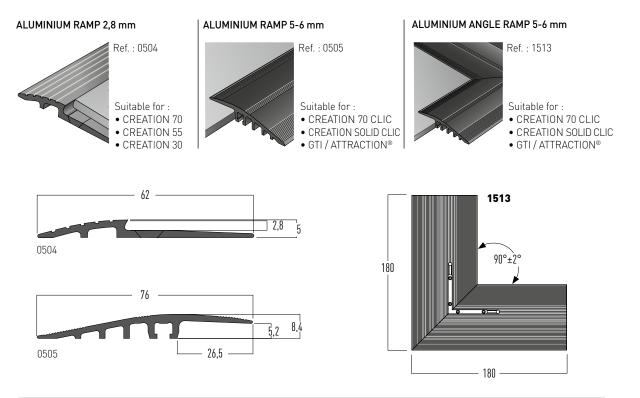
Installation : double bonding adhesive or solvent-free contact adhesive.






INSTALLATION OF VINAFLEX SKIRTING AND ACCESSORIES

FINISHING PROFILE FOR GTI, ATTRACTION AND CREATION TILES



DIMINISHING PROFILE



Reference : 0490 Installation : double bonding adhesive or solvent free contact adhesive. See TARADOUCHE installation guidelines.



3 |